Retro-reflective photoelectric sensors with polarization filter







0.02 ... 6.0 m 0.02 ... 5.0m (with 90° angular optics)





- Polarized retro-reflective photoelectric sensor using visible red light
- Axial and 90° light beam gate for flexible integration
- Active suppression of extraneous light A²LS
- Fast alignment through brightVision®
- Simple fine adjustment via omni-mount
- Embedded mounting option
- Robust plastic housing acc. to IP 67 for industrial application
- Complementary outputs for light/dark switching











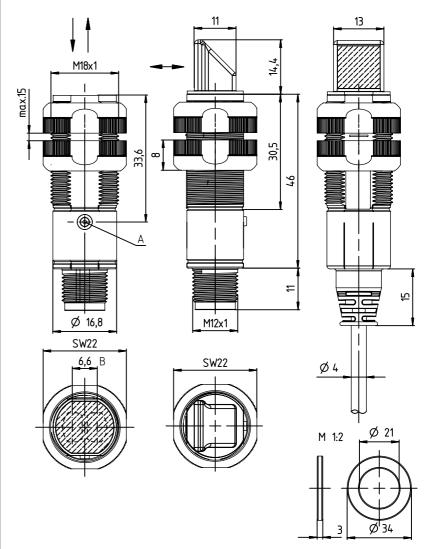


Accessories:

(available separately)

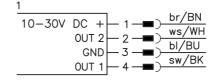
- Mounting systems (BT 318, BT 318-ARH)
- M12 connectors (KD ...)
- Ready-made cables (K-D ...)
- Reflectors
- Reflective tape

Dimensioned drawing



- Indicator diode
- Optical axis

Electrical connection



2		_
10-30V	DC T	br/BN
10-300	OUT 2	ws/WH
	0012	bI/BU
	GND	sw/BK
	0UT 1	311/ 01

Specifications

Optical data

Typ. op. range limit (TK(S) 100x100) 1) Operating range 2) Light source Wavelength

Timing

Switching frequency Response time Delay before start-up

Electrical data

Operating voltage U_B 3) Residual ripple Open-circuit current

Switching output

Signal voltage high/low Output current

Indicators

Green LED Yellow LED

Yellow LED, flashing

Mechanical data

Housing Optics cover Weight Connection type

Environmental data

Ambient temp. (operation/storage) Protective circuit 5) VDE safety class Protection class Light source Standards applied Certifications

axial optics: 0.02 ...6.0 m 90° optics0.02 ... 5.0m

see tables

LED (modulated light)

620nm (visible red light, polarized)

500 Hz 1ms ≤ 300 ms

10 ... 30VDC \leq 15% of U_B

≤ 20mA 2 PNP transistor outputs

pin 2: PNP dark switching, pin 4: PNP light switching 2 NPN transistor outputs

pin 2: NPN dark switching, pin 4: NPN light switching

≥ (U_B-2.5V)/≤ 2.5V max. 100 mA ⁴⁾

ready

light path free

light path free, no performance reserve

plastic

plastic

. 70g (cable), 20g (M12) M12 connector, 4-pin cable 2m, 4x0.20mm²

-40°C ... +60°C/-40°C ... +70°C

2, 3 III iP 67

exempt group (in acc. with EN 62471)

IEC 60947-5-2

UL 508, C22.2 No.14-13 3) 6)

- Typ. operating range limit: max. attainable range without performance reserve
- 2) Operating range: recommended range with performance reserve
- For UL applications: for use in class 2 circuits according to NEC only
- Sum of the output currents for both outputs, 50mA when ambient temperatures > 40°C

.../4P...

.../2N...

- 2=polarity reversal protection, 3=short circuit protection for all outputs
- These proximity switches shall be used with UL Listed Cable assemblies rated 30V, 0.5A min, in the field installation, or equivalent (categories: CYJV/CYJV7 or PVVA/PVVA7)

Tables

Axial optics:

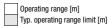
Re	Reflectors		Operating range		
1	TK(S)	100x100	0.02 4.5m		
2	TKS	40x60	0.02 3.0m		
3	TKS	82.2	0.05 3.6m		
4	TKS	30x50	0.03 1.9m		
5	TKS	20x40	0.04 1.6m		
6	Tape 4	50x50	0.08 1.4m		

1	0.02					4.5	6.0
2	0.02			3.0		4.0	,
3	0.05		3.6		4.5		
4	0.03		1.9		2.5		
5	0.04	1.6		2.2			
6	0.08	1.4		2.0			

90° ontics:

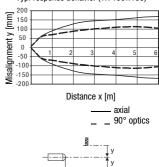
Reflectors			Operating range		
1	TK(S)	100x100	0.02 4.0 m		
2	TKS	40x60	0.02 2.6m		
3	TKS		0.05 3.3m		
4	TKS		0.05 1.6m		
5	TKS		0.04 1.5m		
6	Tape 4	50x50	0.10 1.3m		

1	0.02					4.0	5.0
2	0.02			2.6		3.5	
3	0.05		3.3		4.0		
4	0.05		1.6		2.0		
5	0.04	1.5		2.0			
6	0.10	1.3		1.8			

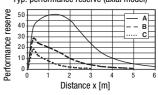


Diagrams

Typ. response behavior (TK 100x100)



Typ. performance reserve (axial model)



TKS 100x100 В TKS 40x60 TKS 20x40

Remarks

Operate in accordance with intended use!

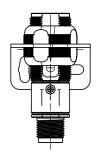
- \$\times\$ This product is not a safety sensor and is not intended as personnel protection.
- The product may only be put into operation by competent persons.
- Solly use the product in accordance with the intended use.

Retro-reflective photoelectric sensors with polarization filter

Mounting options

Standard mounting

Alignment of the supplied mounting nuts with flat side towards the mounting sheet. Mounting bracket BT D18M.5 is recommended for standard mounting.

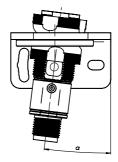


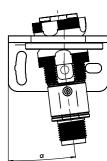
omni-mount

omni-mount makes fine adjustment of the sensors possible in a very simple and economical manner. For this type of mounting, the mounting nuts are used with the round side towards the mounting device. The mounting sheet must have a bore hole of approx. 21 mm in diameter. The special molding of the mounting nuts together with the spacer disc included in the delivery contents allows form-locking fastening of the sensors at different adjustment angles. The maximum possible tilt angle depends on the thickness of the mounting sheet. Mounting bracket BT D21M is recommended for *omni-mount*.

Mounting sheet thickness Max. adjustment angle

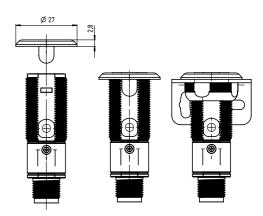
2 mm +/- 5° 4 mm*) +/- 8°





Embedded mounting

Embedded mounting, e.g. into a materials handling belt, is possible via the BT 318P-LS mounting support. The supports can be used either for fastening the axial sensors or for sensors with 90° optics.



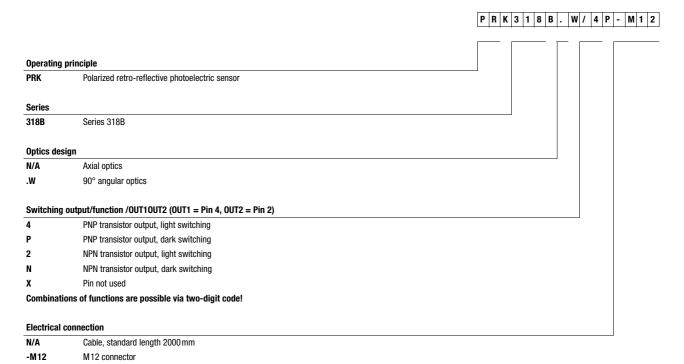
^{*)} Corresponds to the thickness of the BT D21M mounting bracket

Order guide

The sensors listed here are preferred types; current information at www.leuze.com.

		Designation	Part no.
Sensors with axial optics			
With M12 connector	Pin 4: PNP light switching, pin 2: PNP dark switching	PRK 318B/4P-M12	50116859
With W 12 Connector	Pin 4: NPN light switching, pin 2: NPN dark switching	PRK 318B/2N-M12	50116857
With cable, 2m	Pin 4: PNP light switching, pin 2: PNP dark switching	PRK 318B/4P	50116858
with Cable, 2111	Pin 4: NPN light switching, pin 2: NPN dark switching	PRK 318B/2N	50116856
Sensors with 90° angular optics			
With M12 connector	Pin 4: PNP light switching, pin 2: PNP dark switching	PRK 318B.W/4P-M12	50116863
With Wi12 Connector	Pin 4: NPN light switching, pin 2: NPN dark switching	PRK 318B.W/2N-M12	50116861
With cable, 2m	Pin 4: PNP light switching, pin 2: PNP dark switching	PRK 318B.W/4P	50116862
with Cable, 2111	Pin 4: NPN light switching, pin 2: NPN dark switching	PRK 318B.W/2N	50116860
Accessories for optimum fastening			
Support for embedded mounting	Collective packaging with 10 supports	BT 318P-LS	50117258
Mounting bracket for standard mounting		BT D18M.5	50113548
Mounting bracket for omni-mount		BT D21M	50117257

Part number code



PRK 318B ... - 06 2015/09