
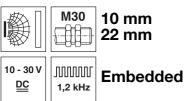
IS 230...-22E...

M12x1

Ø27,5

IS 230 Inductive switches

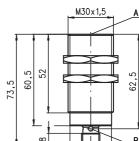


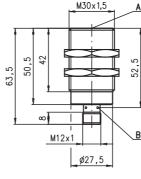


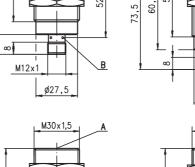
- Slim and short cylindrical metal housing
- Chromium-plated brass housing
- Built-in short circuit protection, inductive protection and polarity reversal protection
- LED for switching state visible from 360°

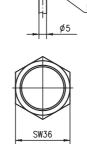
Dimensioned drawing

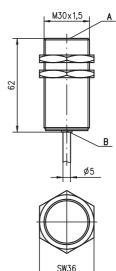
IS 230...-10E...













Tightening torque of the fastening nuts < 40Nm!

- Active surface
- Yellow indicator diode

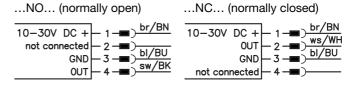
Electrical connection

2

Cable

10-30V DC +	br/BN
GND	Ы/BU
OUT	sw/BK

M12 connector





...NO...-S12 (normally open): ...NC...-S12 (normally closed): 3-pin or 4-pin M12 connection cables can be used. only 4-pin M12 connection cables can be used.









Accessories:

(available separately)

- M12 connectors (KD ...)
- Ready-made cables (K-D ...)
- Mounting clamp (MC 030...)

IS 230

Specifications

General specifications Type of installation Typ. operating range limit S_n Operating range Sa

Electrical data

Operating voltage U_B 1) Residual ripple σ Output current IL Open-circuit current I₀ Residual current L Switching output/function

Voltage drop U_d Hysteresis H of S Temperature drift of S_r Repeatability

Timing

Switching frequency f Delay before start-up

Indicators

Yellow LED (visible from 360°)

Mechanical data

Housing Standard surface plate Active surface Weight (M12 plug/cable) Connection type

Environmental data

Ambient temperature Protection class Protective circuit 4) Standards applied

Electromagnetic compatibility

-25°C ... +70°C IP 67 1, 2, 3 IEC/EN 60947-5-2 IEC 60255-5

IEC 61000-4-2 IEC 61000-4-3

IS 230...-10E...

10.0mm

0 ... 8.1 mm

10 ... 30VDC ≤ 20% of U_B

≤ 200 mA ≤ 10mA ≤ 100uA

100µA

≤ 2V ≤ 10%

≤ 10 % ²⁾ ≤ 5 % ³⁾

1.2kHz ≤ 300 ms

switching state

chromium-plated brass

approx. 155g/approx. 210g

M12 connector 4-pin or cable: 2m, PVC, 3 x 0.34mm², Ø 5.0mm

30 x 30 mm², Fe360 PBTP

.../4NO...

.../4NC... .../2NO...

.../2NC...

embedded installation

PNP transistor, make-contact (NO) PNP transistor, break-contact (NC)

NPN transistor, make-contact (NO)

NPN transistor, break-contact (NC)

IFC 61000-4-4

1kV Level 3 air 8kV (ESD) Level 3 10V/m (RFI) Level 3 2kV (Burst)

66 x 66 mm², Fe360

IS 230...-22E...

22.0mm

200Hz

< 200 ms

0 ... 17.8mm

- 1) Observe the safety regulations and installation instructions regarding power supply and wiring; for UL applications: only for use in "Class 2" circuits acc. to NEC
- Over the entire operating temperature range
- For $U_B = 20 \dots 30 \text{VDC}$, ambient temperature $T_a = 23 \text{°C} \pm 5 \text{°C}$
- 1=polarity reversal protection, 2=short circuit protection, 3=inductive protection for all outputs

Remarks

Operate in accordance with intended use!

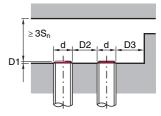
- 🖔 This product is not a safety sensor and is not intended as personnel protection.
- The product may only be put into operation by competent persons.
- \$ Only use the product in accordance with the intended use.

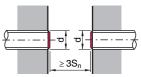
Tables

ilcuaction lactors.						
for $S_n = 10.0$ mm		for $S_n = 22.0 \text{mm}$				
Steel Fe360	1	Steel Fe360	1			
Copper	0.40	Copper	0.35			
Aluminum	0.45	Aluminum	0.40			
Brass	0.55	Brass	0.45			
Stainless steel	0.80	Stainless steel	0.66			

Mounting

Embedded installation:

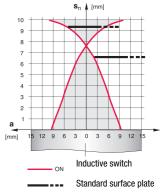




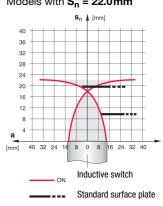
Ferromagnetic and non-ferromagnetic materials					
S _n [mm]	D1 [mm]	D2 [mm]	D3 [mm]		
10.0	0	30.0	10.0		
22.0	6.0	50.0	22.0		

Diagrams

Models with $S_n = 10.0$ mm

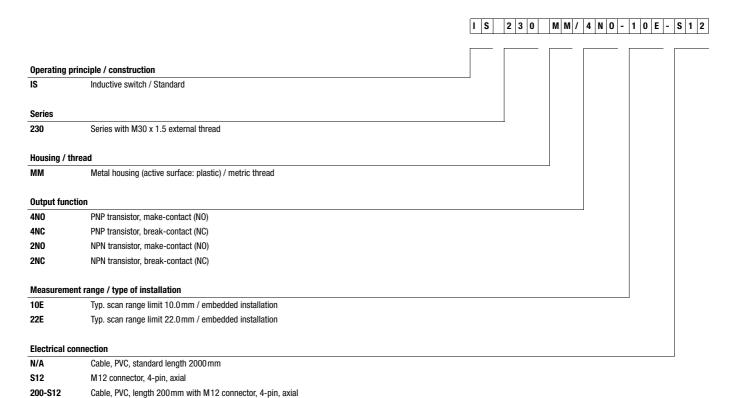


Models with $S_n = 22.0$ mm



IS 230...E... - 03 2015/05 IS 230 Inductive switches

Type key



Order guide

The sensors listed here are preferred types; current information at www.leuze.com.

	Designation	Part No.
S _n = 10mm	IS 230 MM/4N0-10E	50109712
	IS 230 MM/4N0-10E-S12	50109713
	IS 230 MM/4NC-10E	50129369
	IS 230 MM/4NC-10E-S12	50111871
	IS 230 MM/2N0-10E-S12	50109714
S _n = 22mm	IS 230 MM/4N0-22E	50109720
	IS 230 MM/4N0-22E-S12	50109721
	IS 230 MM/4NC-22E-S12	50109722
	IS 230 MM/2N0-22E	50109723

IS 230

IS 230...E... - 03 2015/05