


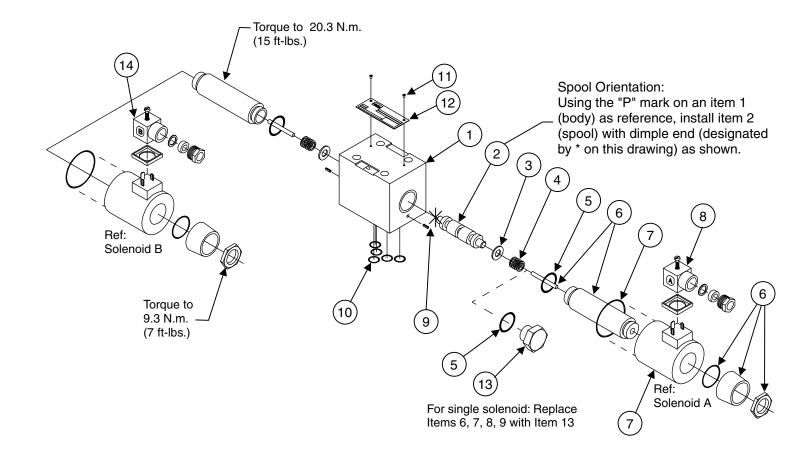
# **Bulletin 2572-M1/USA Service Bulletin**

# **Series D3FW**

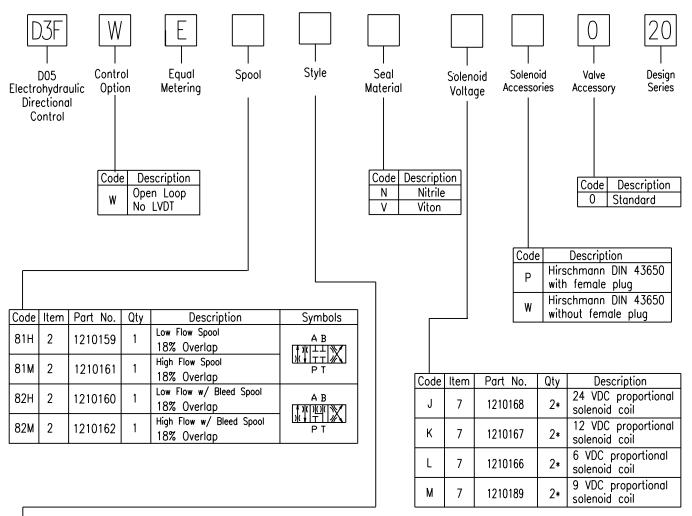
Effective: July 1, 1995



Proportional Directional Control Valves **Series D3FW** 



## **Ordering Information**



*	Divided	hv	2	for	"F"	and	"K"	styles
•	DIVIDED	υv	_	101		unu	- 13	3(1)03

Code	Item	Part No.	Qty	Description	Symbols	
	1	1210151	1	Body	C AB	
l c	3	1300625	2	Centering Washer		
'	4	1210163	2	Centering Spring	W <u>littiai</u> W Pt	
	5	3911 🔾 – 9	2	0-Ring	PI	
	6	1210164	2*	Solenoid Tube Assy	E AB	
l F	8	692915	1	Plug - Gray "A"		
-	9	9 99 x 36 2		Roll Pin	W <u>TTI</u>	
	10	2014 🔾 - 9	5	0-Ring	PI	
	11	39 x 10	2	Drive Screw	K AB	
<sub> </sub>	12	1300205	1	Nameplate		
K	13	13 1210220 1		End Cap	] <u>```∐                                 </u>	
	14	692914	1	Plug - Black "B"	FI	

- O Denotes seal compound.
- \* Divided by 2 for "E" and "K" styles

#### Accessories

Driver Cards	Power Supply
	15 to 30 VDC, regulated 2.5 amps
For 12 volt solenoids	(Parker #PS24)
Model EW03556	10.5 to 30 VDC, regulated 5.0 amps
For 6 volt solenoids	(Parker #PS24)

Weight: Double solenoid 15.1 lbs.

Bolt Kit No.: BK98

Mounting bolt torque: 16.1 N.m. (12 ft.-lbs.)





FAILURE OR IMPROPER SELECTION OR IMPROPER USE OF THE PRODUCTS AND/OR SYSTEMS DESCRIBED HEREIN OR RELATED ITEMS CAN CAUSE DEATH, PERSONAL INJURY AND PROPERTY DAMAGE.

This document and other information from Parker Hannifin Corporation, its subsidiaries and authorized distributors provide product and/or system options for further investigation by users having technical expertise. It is important that you analyze all aspects of your application and review the information concerning the product or system in the current product catalog. Due to the variety of operating conditions and applications for these products or systems, the user, through its own analysis and testing, is solely responsible for making the final selection of the products and systems and assuring that all performance, safety and warning requirements of the application are met.

The products described herein, including without limitation, product features, specifications, designs, availability and pricing, are subject to change by Parker Hannifin Corporation and its subsidiaries at any time without notice.

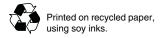
© Copyright 1995, Parker Hannifin Corporation, All Rights Reserved



### **Parker Hannifin Corporation**

Hydraulic Valve Division 520 Ternes Avenue Elyria, Ohio 44035 USA Tel: (216) 366-5200

Fax: (216) 366-5253



6/95, 4M, PHD, Printed in the USA