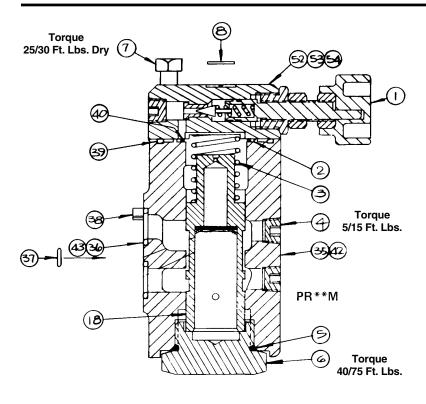


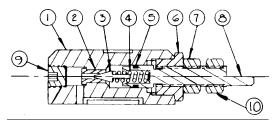
Bulletin HY14-2533-M7/US Service Bulletin Series PR*3***12,13 PR*6***12,13

Effective:September 15, 2003Supersedes:Bulletin PC2255-01



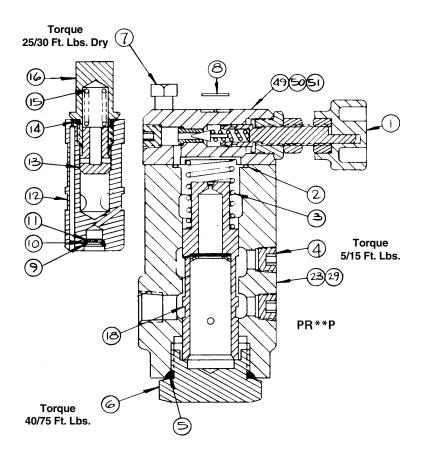
PR Series Pressure Reducing Valve

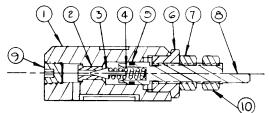




Pilot Cap No. 692725							
Item		Qty					
No.	Part Number	Req'd.	Description				
1	692808	1	Pilot Cap				
2	1301734	1	Seat				
3	007117	1	Dart				
4	679935	1	Spring				
5	2011V-7	1	O-Ring				
6	656388	1	Retainer				
7	16x43SZ	1	Nut				
8	691301	1	Tensioner				
9	102x4	1	Plug				
10	693045	1	Nut				

* Pilot Cap 692725 Pilot Cap 692724 Uses Spring 679935 Uses Spring 678885





Pilot Cap No. 692727							
Item		Qty					
No.	Part Number	Req'd.	Description				
1	692807	1	Pilot Cap				
2	1301734	1	Seat				
3	007117	1	Dart				
4	679935	1	Spring				
5	2011V-7	1	O-Ring				
6	656388	1	Retainer				
7	16x43SZ	1	Nut				
8	691301	1	Tensioner				
9	102x4	1	Plug				
10	693045	1	Nut				
* Pilot Cap 692727		Uses S	Spring 679935				

Pilot Cap 692727 Uses Sp Pilot Cap 692726 Uses Sp

Uses Spring 679935 Uses Spring 678885

2533-m7.p65, dd



Р	1	691299	1	Knob					
	2	2-029*-9	1	O-Ring					
R	3	667109	1	Spring					
	4	102x4	2	Plug					
	5	3-020*-9	1	O-Ring					
	6	656392	1	Body Cap					
	7	116x48	4	Cap Screw					
	8	592101	1	Nameplate					
	9	56x301	1	Snap Ring					
	10	678644	1	Washer					
	11	678647	1	Screen					
С	12	667240	1	Spool					
	13	656398	1	Check					
	14	3-098*9	1	O-Ring					
	15	533372	1	Spring					
	16	656399	1	Spool Cap					
Omit	18	667231	1	Spool					
(No									
check)									
<u>´</u>	4								
3P	23	N/A		3/8 NPT Body					
6P	29	N/A	1	3/4 NPT Body					
_	35	N/A	1	Manifold Body					
	36	2-214*-9	2	O-Ring					
3	37	2-113*-9	1	O-Ring					
М	38	99x125	2	Roll Pin					
	39	2214V-9	1	O-Ring					
	40	691438	1	Back-up Ring					
	42	N/A		Manifold Body					
	43	2-214*-9	1	O-Ring					
6	37	2-113*-9	1	O-Ring					
М	38	99x125	2	Roll Pin					
	39	2214*-9	1	O-Ring					
	40	691438	1	Back-up Ring					
		Inline	only			1 1	Manifol	d only	[
Н	49	692727 *	1	Pilot Cap -3000	Н	52	692725 *	1	Pilot Ca
F	50	692726 *	1	Pilot Cap -2000	F	53	692724 *	1	Pilot Ca
М	51	692726 *	1	Pilot Cap -1000	М	54	692724 *	1	Pilot Ca
* See I	Pilot Ca	ap Chart No.	69272	7	* See I	Pilot C	ap Chart No.	69272	5
	* - N	Use Nitrile	Seals						
Omit	* - V	Use Fluoro	carbor	n Seals					
Omit V	v								
V									
	for P								

FAILURE OR IMPROPER SELECTION OR IMPROPER USE OF THE PRODUCTS AND/OR SYSTEMS DESCRIBED HEREIN OR RELATED ITEMS CAN CAUSE DEATH, PERSONAL INJURY AND PROPERTY DAMAGE.

This document and other information from Parker Hannifin Corporation, its subsidiaries and authorized distributors provide product and/or system options for further investigation by users having technical expertise. It is important that you analyze all aspects of your application and review the information concerning the product or system in the current product catalog. Due to the variety of operating conditions and applications for these products or systems, the user, through its own analysis and testing, is solely responsible for making the final selection of the products and systems and assuring that all performance, safety and warning requirements of the application are met.

The products described herein, including without limitation, product features, specifications, designs, availability and pricing, are subject to change by Parker Hannifin Corporation and its subsidiaries at any time without notice.

Offer of Sale

The items described in this document are hereby offered for sale by Parker Hannifin Corporation, its subsidiaries or its authorized distributors. This offer and its acceptance are governed by the provisions stated in the "Offer of Sale".

© Copyright 2003, 1980 Parker Hannifin Corporation, All Rights Reserved



Parker Hannifin Corporation Hydraulic Valve Division 520 Ternes Avenue Elyria, Ohio, 44035 USA Tel: (440) 366-5200 Fax: (440) 366-5253 www.parker.com/hydraulicvalve Bulletin HY14-2533-M7/US, 9/03