

# Series RCP400S-13 Direct Operated Pressure Relief Valve

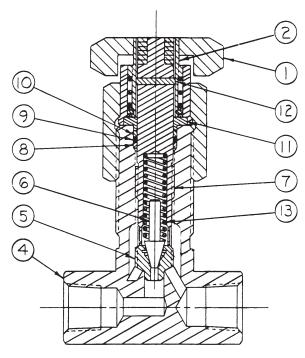
Service Bulletin Bulletin HY14-3025-M11/US

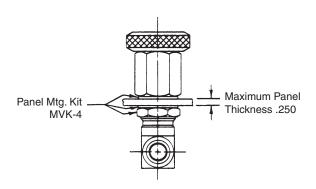
Effective: September 1, 2015

aerospace climate control electromechanical filtration fluid & gas handling hydraulics pneumatics process control sealing & shielding



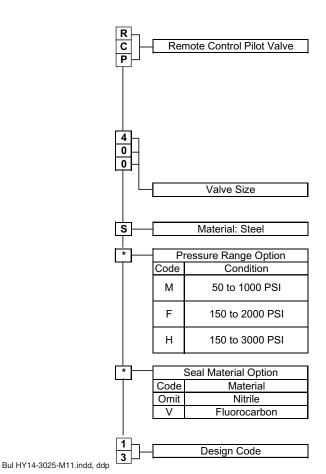
### **Technical Information**





Panel Mtg. Detail

RCP400S\*\*-13



	Parts List		
	Revision Reference		
Item	Part Number	Description	Qty
1	007190-R	Knob (S.A.)	1
4	N/A	Body (S.A.)	1
5	012097	Seat	1
6	08475001	Dart	1
7	007559	Tensioner (S.A.)	1
8	005012-2	Washer	1
9	2-012@ -7	O-Ring	1
10	8-012@ -9	Parbak Ring	1
11	005017-2	Follower	1
12	007186-2	Drive Pin	1
13	012094	Spring, Dart	1
13	012095	Spring, Dart	1
13	012096	Spring, Dart	1
	ructions		
	stitute N for <a> Symbol</a>		
Sub	stitute V for <a> Symbol</a>	in all P/No's.	
Ī			



# N WARNING – USER RESPONSIBILITY

FAILURE OR IMPROPER SELECTION OR IMPROPER USE OF THE PRODUCTS DESCRIBED HEREIN OR RELATED ITEMS CAN CAUSE DEATH, PERSONAL INJURY AND PROPERTY DAMAGE.

- This document and other information from Parker-Hannifin Corporation, its subsidiaries and authorized distributors provide product or system options for further investigation by users having technical expertise.
- The user, through its own analysis and testing, is solely responsible for making the final selection of the system and components and assuring that all performance, endurance, maintenance, safety and warning requirements of the application are met. The user must analyze all aspects of the application, follow applicable industry standards, and follow the information concerning the product in the current product catalog and in any other materials provided from Parker or its subsidiaries or authorized distributors.
- To the extent that Parker or its subsidiaries or authorized distributors provide component or system options based upon data or specifications provided by the user, the user is responsible for determining that such data and specifications are suitable and sufficient for all applications and reasonably foreseeable uses of the components or systems.

#### **OFFER OF SALE**

The items described in this document are hereby offered for sale by Parker-Hannifin Corporation, its subsidiaries or its authorized distributors. This offer and its acceptance are governed by the provisions stated in the detailed "Offer of Sale" elsewhere in this document or available at <a href="https://www.parker.com/hydraulicvalve">www.parker.com/hydraulicvalve</a>.

## **SAFETY GUIDE**

For safety information, see Safety Guide SG HY14-1000 at <a href="https://www.parker.com/safety">www.parker.com/safety</a> or call 1-800-CParker.

© 2015 Parker Hannifin Corporation. All rights reserved.

Bulletin HY14-3025-M11/US, 9/15 Supersedes: September 15, 2003

Parker Hannifin Corporation **Hydraulic Valve Division**520 Ternes Avenue

Elyria, Ohio 44035 USA

Tel: 440-366-5100 Fax: 440-366-5253

www.parker.com/hydraulicvalve



