1 kg = 2.2 lbs. 1 lb = 0.45 kg

### Square Body - DIN 43 653 1000V (IEC/U.L.) 160-630A



		Electrical Ch	naracteristics	Ordering Information					
Size	Rated Voltage	Rated Current RMS-Amps	I²t (A²s)			-KN/110	-TN/110		
			Pre-arc	Clearing at Rated Voltage	Watts Loss	Type K Indicator for Micro	Type T Indicator for Micro	Carton Qty.	Carton Weight (kg)
	1000	160	2200	13500	40	170M4965	170M4980		
	1000	200	4150	24500	45	170M4966	170M4981		
	1000	250	7750	46000	52	170M4967	170M4982		
	1000	315	16500	98500	60	170M4968	170M4983		
	1000	350	21500	130000	65	170M4969	170M4984		
1	1000	400	31000	185000	70	170M4970	170M4985	3	2.1
	1000	450	44500	265000	80	170M4971	170M4986		
	1000	500	63000	375000	85	170M4972	170M4987		
	1000	550	84500	500000	90	170M4973	170M4988		
	1000	630	125000	755000	98	170M4974	170M4989		
	1000	250	6750	40000	65	170M5966	170M5981		

■ Interrupting rating 150kA (Estimated 300kA) RMS Symmetrical.

Watts loss provided at rated current.

Microswitch ordered separately.

The only controlled copy of this BIF document is the electronic read-only version located on the Bussmann Network Drive. All other copies of this document are by definition uncontrolled. This bulletin is intended to clearly present comprehensive product data and provide technical information that will help the end user with design applications. Bussmann reserves the right, without notice, to change design or construction of any products and to discontinue or limit distribution of any products. Bussmann also reserves the right without notice, any technical information contained in this bulletin. Once a product has been selected, it should be tested by the user in all possible applications.



Form No. 170M Page 1 of 4 BIF Doc #720059

#### **Bussmann**®

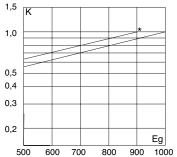
## Square Body - DIN 43 653 1000V (IEC/U.L.)

### **Electrical Characteristics**

#### **Total clearing I<sup>2</sup>t**

The total clearing l<sup>2</sup>t at rated voltage and at power factor of 15% are given in the electrical characteristics. For other voltages, the clearing l<sup>2</sup>t is found by multiplying by correction factor, K, given as a function of applied working voltage,  $E_q$ , (RMS).

#### \*Rated voltage 900V



#### **Arc Voltage**

3

2,5

2 1,8 1,6 1,4 1,2 10<sup>3</sup>

> 4

3

500

600 700

160-630A

This curve gives the peak arc voltage,  $U_L$ , which may appear across the fuse during its operation as a function of the applied working voltage  $E_g$ , (RMS) at a power factor of 15%.

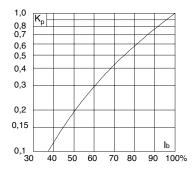
Eg

900 1000

800

#### **Power Losses**

Watts loss at rated current is given in the electrical characteristics. The curve allows the calculation of the power losses at load currents lower than the rated current. The correction factor, K<sub>p</sub>, is given as a function of the RMS load current, I<sub>b</sub>, in % of the rated current.



#### **Dimensions**

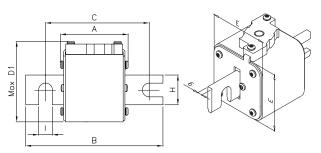
DIN 43 653 Type -KN/110 and -TN/110

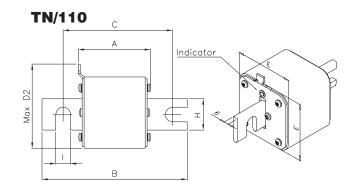
Size	А	В	С	Max D1	Е	G	Н	I
1*KN/110	80	138	108	61	43	6	22	11
1KN/110	80	138	108	69	51	6	25	11
2KN/110	80	138	108	77	59	6	25	11
3KN/110	81	139	108	92	74	6	30	11
Size	А	В	С	Max D2	Е	G	Н	Ι
1*TN/110	80	138	108	61	43	6	22	11
1TN/110	80	138	108	69	51	6	25	11
2TN/110	80	138	108	75	59	6	25	11
3TN/110	81	139	108	90	74	6	30	11

Dimensions in mm

1 mm = 0.0394" 1" = 25.4 mm

#### KN/110





COOPER Bussmann 2-25-02 SB01407

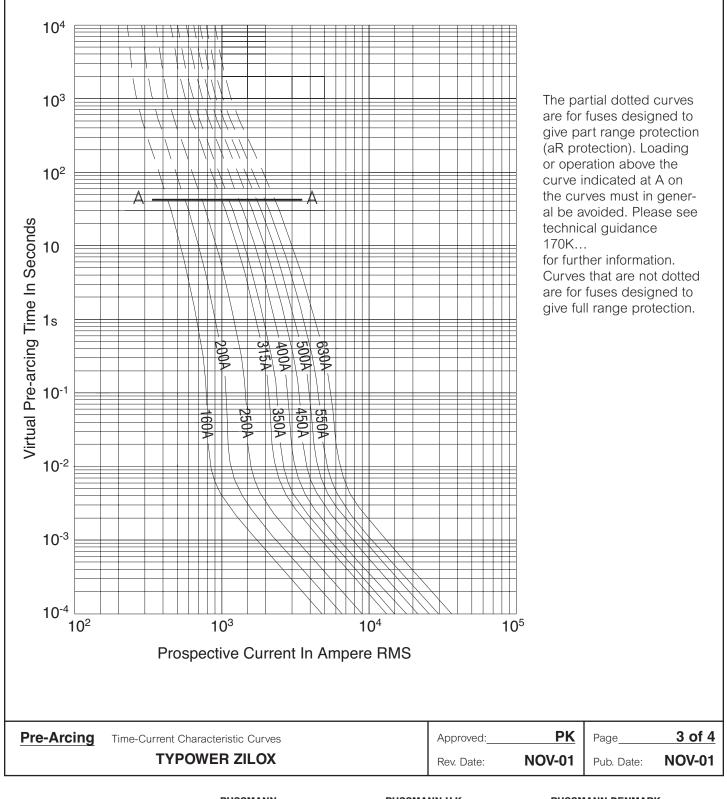
Form No. 170M Page 2 of 4 BIF Doc #720059



# Semiconductor Fuse 160-630A, 1000 Volts

BIF Document **720059** 





COOPER Bussmann 2-25-02 SB01407 BUSSMANN P.O. Box 14460 St. Louis, MO 63178-4460 U.S.A. Phone: 636-394-2877 Fax: 800-544-2570 Int'l Fax: 636-527-1413 BUSSMANN U.K. Burton-on-the-Wolds Leicestershire LE12 5TH England Phone: 44-1509-882737 Fax: 44-1509-882786

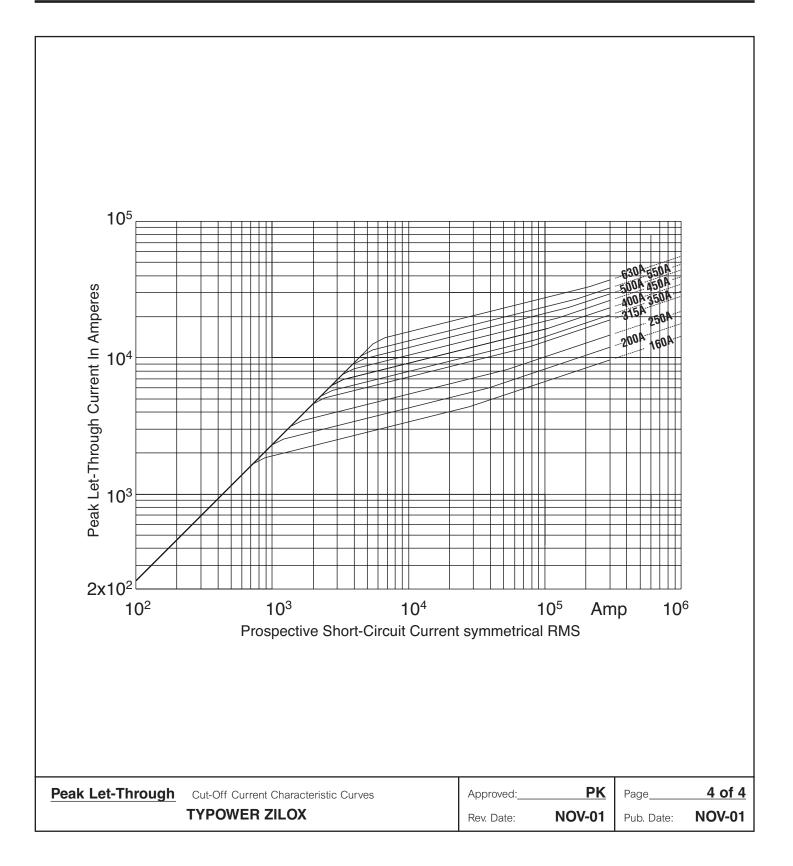
#### **BUSSMANN DENMARK**

5 Literbuen DK-2740 Skovlunde Copenhagen, Denmark Phone: 45-4485-0900 Fax: 45-4485-0901



# Semiconductor Fuse 160-630A, 1000 Volts







The only controlled copy of this BIF document is the electronic read-only version located on the Bussmann Network Drive. All other copies of this BIF document are by definition uncontrolled. This bulletin is intended to clearly present comprehensive product data and provide technical information that will help the end user with design applications. Bussmann reserves the right, without notice, to change design or construction of any products and to discontinue or limit distribution of any products. Bussmann also reserves the right to change or update, without notice, any technical information contained in this bulletin. Once a product has been selected, it should be tested by the user in all possible applications.