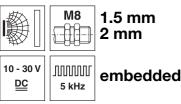
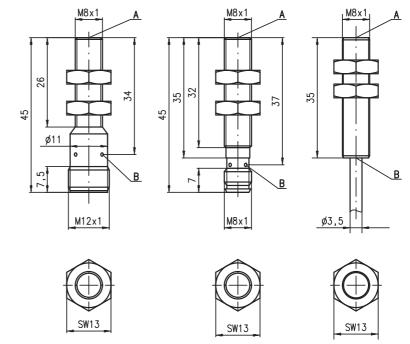
IS 208 Inductive switches





- Slim and short cylindrical metal housing M8
- Stainless steel housing
- Built-in short circuit protection, inductive protection and polarity reversal protection
- LED for switching state visible from 360°

Dimensioned drawing

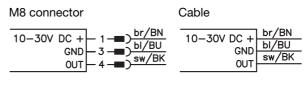


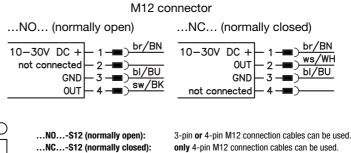


Tightening torque of the fastening nuts < 10Nm!

- Active surface
- Yellow indicator diode

Electrical connection







(available separately)

- M8 connectors (D M8...)
- M12 connectors (KD ...)
- Ready-made cables (K-D ...)
- Mounting clamp (MC 008...)

IS 208

Specifications

General specifications Type of installation Typ. operating range limit S_n Operating range Sa

Electrical data

Operating voltage U_B 1) Residual ripple σ Output current IL Open-circuit current I₀ Residual current L Switching output/function

Voltage drop U_d Hysteresis H of S Temperature drift of S_r Repeatability

Timing

Switching frequency f Delay before start-up

Indicators

Yellow LED (visible from 360°)

Mechanical data

Housing Standard surface plate Active surface Weight (M8 plug/cable) Connection type

Environmental data

Ambient temperature Protection class Protective circuit 4) Standards applied Electromagnetic compatibility

IS 208...-2E0... IS 208...-1E5... embedded installation

1.5 mm 2.0mm 0 ... 1.2mm 0 ... 1.6mm

10 ... 30VDC ≤ 20% of U_B ≤ 200 mA $\leq 10 \text{ mA}$ $\leq 100 \mu \text{A}$ PNP transistor, make-contact (NO) PNP transistor, break-contact (NC) .../4NO... .../4NC...

> 5kHz ≤ 10ms

.../2NO... NPN transistor, make-contact (NO) .../2NC... NPN transistor, break-contact (NC) ≤ 2 V ≤ 10 %

≤5% $\leq 10\%^{2}$ $\leq 4.7\%^{3}$

≤5%

 $< 40 \, \text{ms}$

switching state

stainless steel 8 x 8mm², Fe360 PA12

approx. 8g/approx. 70g M8 connector, 3-pin, or M12 connector, 4-pin, or cable: 2m, PVC, 3 x 0.14mm², Ø 3.5mm

-25°C ... +70°C

IP 67

1, 2, 3 IEC/EN 60947-5-2

IEC 60255-5 1kV

IEC 61000-4-2 IEC 61000-4-3 Level 3 air 8kV (ESD) Level 3 10V/m (RFI) Level 3 2kV (Burst) IEC 61000-4-4

Observe the safety regulations and installation instructions regarding power supply and wiring; for UL applications: only for use in "Class 2" circuits acc. to NEC

Over the entire operating temperature range

For $U_B = 20 \dots 30 \text{VDC}$, ambient temperature $T_a = 23 \text{°C} \pm 5 \text{°C}$

1=polarity reversal protection, 2=short circuit protection, 3=inductive protection for all outputs

Remarks

Operate in accordance with intended use!

\$\text{This product is not a safety sensor and is not intended as personnel protection.}

The product may only be put into operation by competent persons.

Sonly use the product in accordance with the intended use.

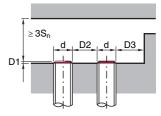
Tables

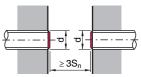
Reduction factors

or S _n = 1.5mm		for $S_n = 2.0 \text{mm}$		
Steel Fe360	1	Steel Fe360	1	
Copper	0.20	Copper	0.25	
Aluminum	0.25	Aluminum	0.25	
Brass	0.35	Brass	0.35	
Stainless steel	0.70	Stainless steel	0.65	

Mounting

Embedded installation:

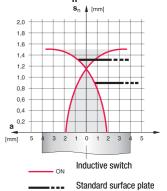




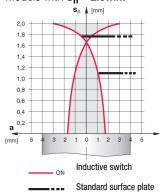
Ferromagnetic and non-ferromagnetic materials					
S _n [mm]	D1 [mm]	D2 [mm]	D3 [mm]		
1.5	0	2.0	1.5		
2.0	0	6.0	2.0		

Diagrams

Models with $s_n = 1.5$ mm



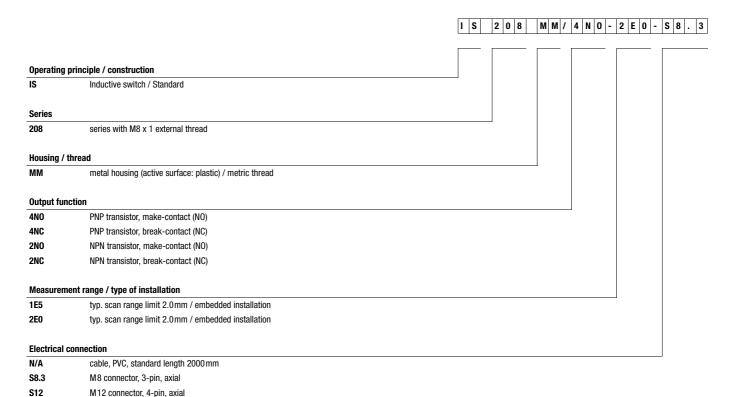
Models with $S_n = 2.0$ mm



IS 208...E... - 02

IS 208 Inductive switches

Type key



Order guide

200-S8.3

The sensors listed here are preferred types; current information at www.leuze.com.

cable, PVC, length 200mm with M8 connector, 3-pin, axial

	Designation	Part No.
S _n = 1.5mm	IS 208 MM/4NO-1E5	50109636
	IS 208 MM/4NO-1E5-S8.3	50109640
	IS 208 MM/4N0-1E5-S12	50109641
	IS 208 MM/4NC-1E5-S8.3	50129345
	IS 208 MM/4NC-1E5-S12	50129346
S _n = 2mm	IS 208 MM/4NO-2E0	50109652
	IS 208 MM/4N0-2E0-S8.3	50109653
	IS 208 MM/4NC-2E0	50113211
	IS 208 MM/4NC-2E0-S8.3	50109654
	IS 208 MM/2NO-2E0	50109655
	IS 208 MM/2NO-2E0-S8.3	50109656
	IS 208 MM/2NC-2E0	50129348

IS 208

IS 208...E... - 02 2015/05