

stay connected

M12 female receptacle shielded rear mount

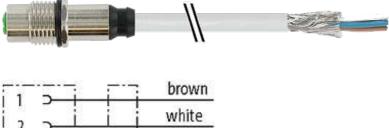
PUR 8x0,25 shielded gy UL,CSA+drag chain 1,5m

Flange M12 female 8-pole, shielded Rear mounting Mounting nut With open ended wires

Further cable lengths on request. The resistance to aggressive media should be individually tested for your application. Further details on request.

Link to Product

Illustration

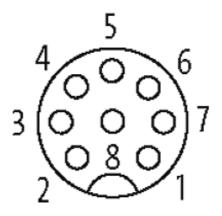


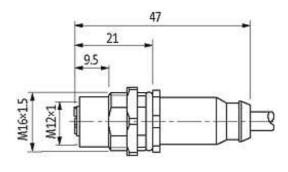
1 1	<u> </u>	
2		white
1	jj	blue
j 3	2 <u>† †</u>	black
4	> 	-
5	>	ı gray
6	<u> </u>	pink
1 7	نند	violet
! '	_ i i	. orange
8		
		shield



stay connected

Female





7	<u>_</u>	white
2	ــــــــــــــــــــــــــــــــــــــ	brown
3	<u> </u>	green
4	<u>- </u>	yellow
5	<u>i</u>	i i gray
6	> 	pink
7	<u> </u>	blue
8	>	red
		;! shield

Product may differ from Image

Approvals	
Form	
Form	17191



stay connected

	stay com
Cables	
Cable number	294
No./diameter of wires	8 × 0.25 mm ²
Wire isolation	PP (br, wh, bl, bk, gr, pk, vi, or)
C-track properties	5 Mio.
Torsion	2 Mio. ± 30°/m
Jacket Color	gray
Shore hardness outer jacket	85 ± 5A
Material (jacket)	PUR (UL/CSA)
Outer Ø	approx. 7.0 mm
Bend radius (fixed)	5 × outer Ø
Bend radius (moving)	10 × outer Ø
Temperature range (fixed)	-40+80 °C
Temperature range (mobile)	-20+80 °C
Shielded	yes
Technical Data	
Operating voltage	max. 30 V AC/DC
Operating current per contact	max. 2 A
Locking of ports	Screw thread M12 \times 1 mm (recommended torque 0.6 Nm) self-securing
Protection	IP66K, IP67 inserted and tightened (EN 60529)
Commercial data	
country of origin	DE
customs tariff number	85444290
minimum order quantity	1