







# VISC\$

# **Model Number**

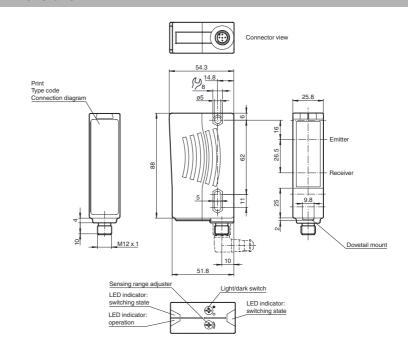
### RL28-8-H-700-RT/105/110

Background suppression sensor with 5-pin, M12 x 1 plastic connector

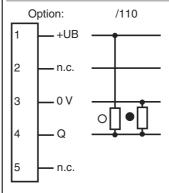
# **Features**

- Ultra bright LEDs for power on and switching state
- Good alignability due to red transmission LED
- · Powerful push-pull output
- Not sensitive to ambient light, even with switched energy saving lamps
- Waterproof, protection degree IP67
- Protection class II

# **Dimensions**



# **Electrical connection**



- O = Light on
- = Dark on

# **Pinout**



www.pepperl-fuchs.com

Technical data		
General specifications		
Detection range		20 700 mm
Detection range min.		20 200 mm
Detection range max.		20 700 mm
Background suppression		max. + 10 % of the upper limit of the detection range
Light source		LED
Light type		modulated visible red light , 660 nm
Black/White difference (6 %/90 %	)	< 20 %
Diameter of the light spot	,	approx. 15 mm at a distance of 700 mm
Angle of divergence		Emitter 1.2°,
g.c or errorgones		Receiver 2°
Ambient light limit		50000 Lux
Functional safety related parame	ters	
MTTF <sub>d</sub>		1130 a
Mission Time (T <sub>M</sub> )		20 a
Diagnostic Coverage (DC)		0 %
Indicators/operating means		
Operating display		LED green
Function display		2 LEDs yellow
		ON: object inside the scanning range
		OFF: object outside the scanning range
Controls		Light/Dark switch
Controls		Detection range adjuster
Electrical specifications		
Operating voltage	$U_B$	10 30 V DC
Ripple		10 %
No-load supply current	I <sub>0</sub>	≤ 40 mA
Output		
Switching type		light/dark on switchable
Signal output		1 push-pull output, short-circuit protected, reverse polarity protected
Switching voltage		max. 30 V DC
Switching current		max. 100 mA
Switching frequency	f	250 Hz
Response time		2 ms
Ambient conditions		
Ambient temperature		-40 60 °C (-40 140 °F)
Storage temperature		-40 75 °C (-40 167 °F)
Mechanical specifications		
Protection degree		IP67
Connection		M12 x 1 connector, 5-pin
Material		
Housing		Plastic ABS
Optical face		plastic
Connector		plastic
Mass		70 g
Compliance with standards and ves	directi-	
Standard conformity		
Product standard		EN 60947-5-2:2007
Approvals and certificates		
Protection class		II, rated voltage $\leq$ 250 V AC with pollution degree 1-2 according to IEC 60664-1
UL approval		cULus
CCC approval		Products with a maximum operating voltage of ≤36 V do not bear a CCC marking because they do not require approval.

# **Accessories**

# **OMH-05**

Mounting aid for round steel ø 12 mm or sheet  $1.\bar{5}$  mm ... 3 mm

Mounting aid for round steel ø 12 mm or sheet 1.5 mm ... 3 mm

### **OMH-21**

Mounting bracket

### **OMH-22**

Mounting bracket

# OMH-MLV11-K

dove tail mounting clamp

### **OMH-RLK29**

Mounting bracket

# OMH-RLK29-HW

Mounting bracket for rear wall mounting

#### OMH-RL28-C

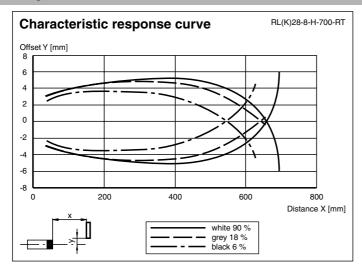
Protective cover

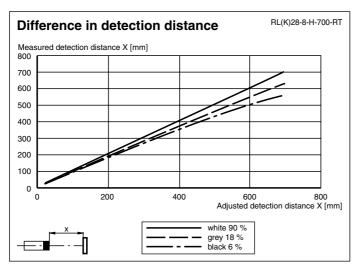
Other suitable accessories can be found at www.pepperl-fuchs.com

**EPPERL+FUCHS** 

fa-info@us.pepperl-fuchs.com

# **Curves/Diagrams**





# **Additional information**

# **Mounting instructions:**

There are two bore holes for mounting the sensor with M5 bolts. The base surface must be flat to avoid distorting the housing during mounting. It is advisable to secure the bolts with spring washers so that the sensor does not become misaligned. Outdoor installation:

The sensor must be protected against rain and splash-water, possibly must a cover be installed.

# Adjustment:

Adjust the sensor on the background. After the connecting to the power supply the green LED illuminates. In case the yellow LEDs illuminate too, the detection range needs to be reduced with the detection range adjuster, until the yellow LEDs is switched off. If the object is moved into the detection range the yellow LEDs illuminates.

# **Driving inductive loads:**

If the sensor are used to drive inductive loads, the following safety procedures must be carried out: For operating voltage of 10 ... 30 V DC: fit a protection diode, max. 200 mA